

How to Register in Support Website

V4.0 ZTE GCSC

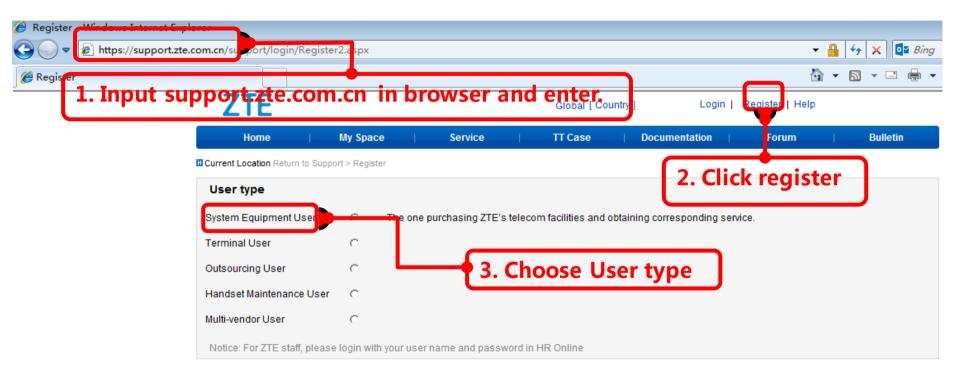


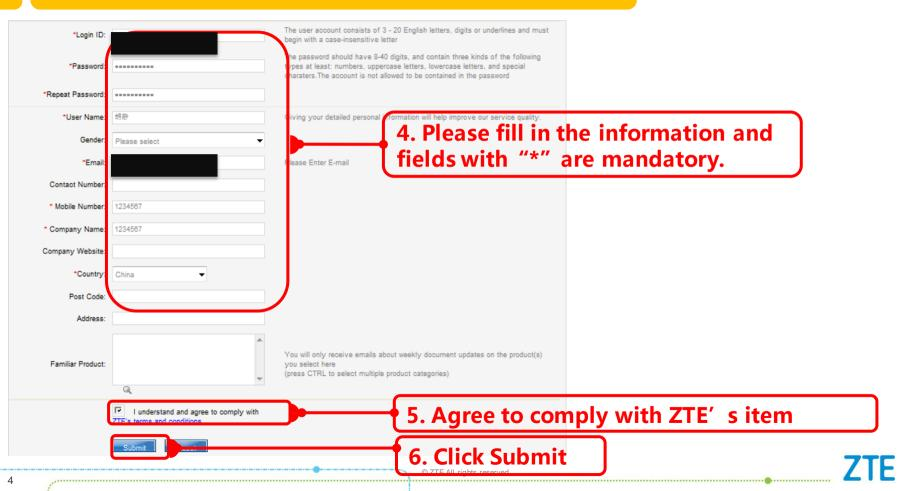
Descriptions

Register and apply for permissions:

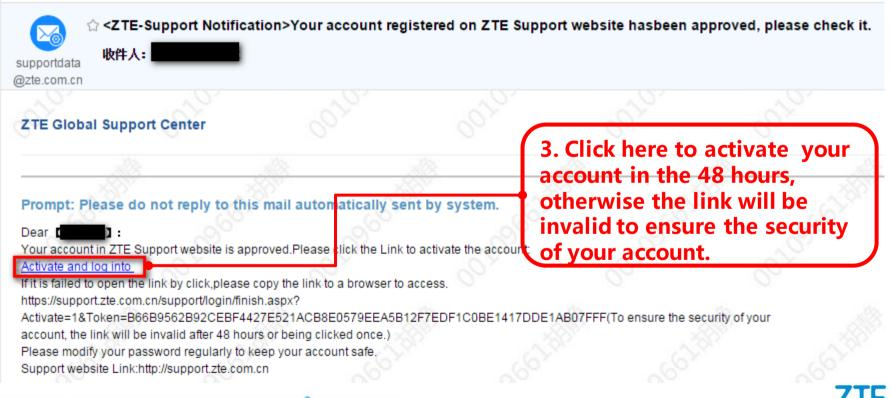
1. Register to be a common user.

- 2. Apply for an advanced user permission.
- 3. Apply for more permissions.





After register information was submitted, it is necessary to log into email to activate your account. ZTE Register | Help Global [Country] Login Home My Space Service TT Case Documentation Forum Bulletin Your registration will be completed soon. The link to activate your account has been sent to your email [hu.*******@zte.com.cn]. Please log into your email to continue the activation as soon as possible. Thank you.



permission of an advanced user .

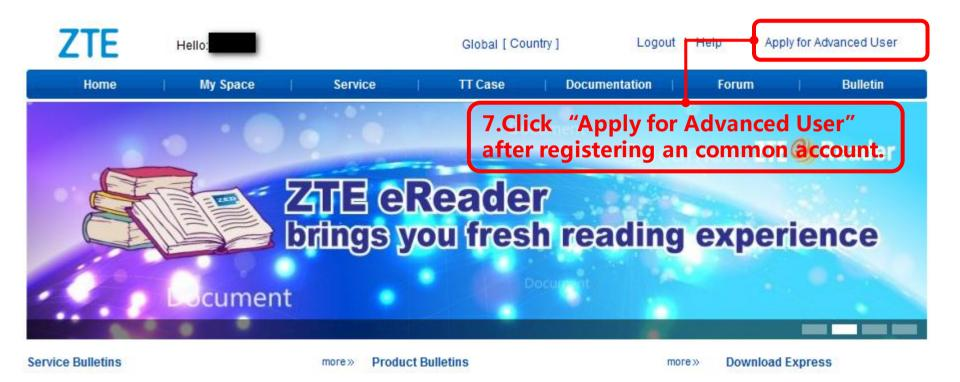
ZTE	Hello:		Global [Country	ry] Loge	out Help Apply for	or Advanced User
Home	My Space	Service	TT Case	Documentation	Forum	Bulletin
	Congratulations! You keep your account and pa advanced user account.					
	Support Site	hoj routaroc		0001		Automeeu oben
	My Space			✓	✓	
	Service			-	v	
	TT Case			v	v	
	Forum			v	v	Notes
	Bulletin			v	v	
	Documentation					Please pay attention the differ
	Product Document			-	v	of permissions between
	Promotional Documents	<i>l</i> S		v	v	User(Common User) and VIP
	Maintenance Pxperience	;e		-	v	
						User(Advanced User) to decide whether need to apply for

Close Return to Support

© ZTE All rights reserved

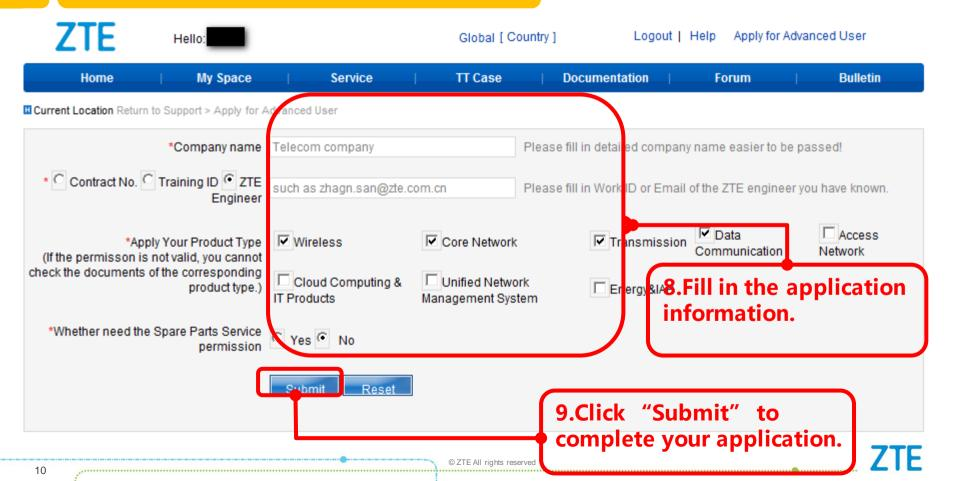
Notes The link to activate accounts to send activation mail ag	unt will be invalid after 48 hours. Click here gain.
Current Location Return to Support > login Registered?	Current Location Return to Support >Send the activation mail Please enter the verification code to get the activation
The account is not activated and requires to send the activation mail again.Please click here	Verification Code:
User Name:	XB2J Load New Code
Password:	Submit
Verification Code: 4784 Load New Code	
Forgot Password	
Login Reset	
ZTE Staff Login	© ZTE All rights reserved

2.Apply for an Advanced User



ZTE

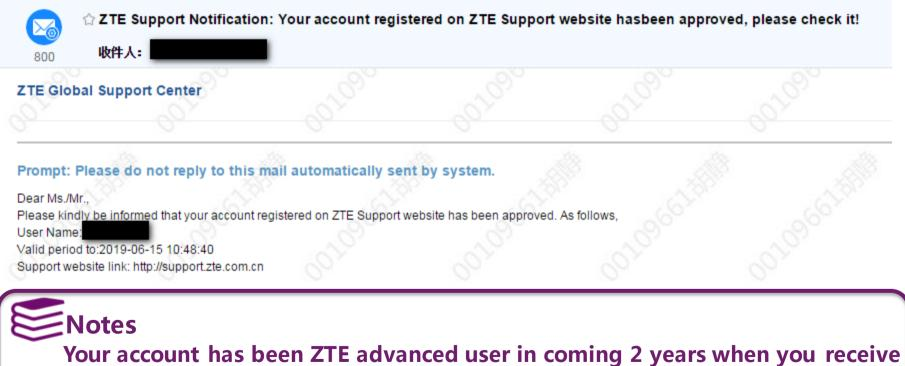
2.Apply for an Advanced User



Explanations:

Items	Explanations	Examples
Company name	Your company name	/
Contract No.	Facilities purchase contract NO. signed between your company and ZTE.	/
Training No.	Training No. assigned in participating ZTE training	16IUWRB30101
ZTE Engineer	ZTE engineer's ID or e-mail address you have known	zhang.san@zte.com.cn
Product Type of Documentation	The type of the product you want to know	If you want to know some information about BBU , please choose Wireless .
Spare Part Service Permission	You can apply for this item only your company have signed contract with ZTE in purchasing spare part service.	/

2.Apply for an Advanced User



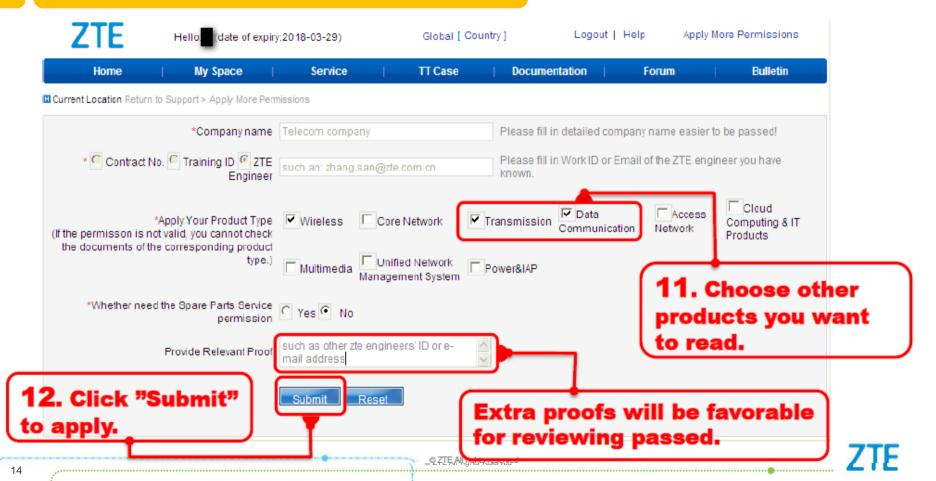
an email of notification, and get more permissions in support website.

3.Apply for More Permissions

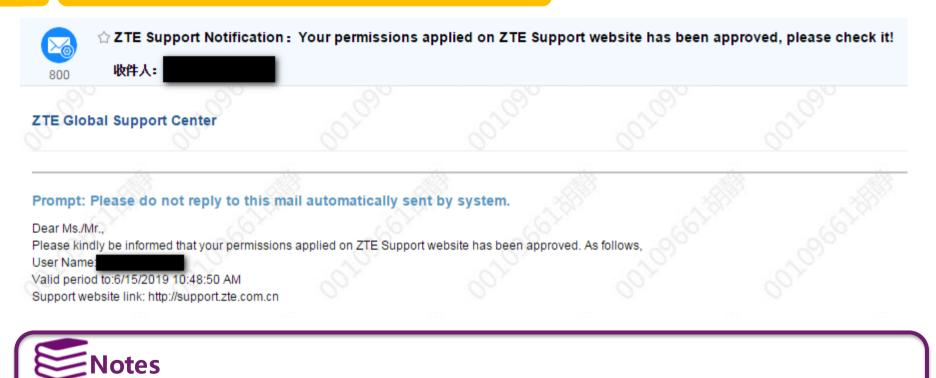
Notes You can apply for more permissions if you want to read more product documents or extra authorizations. 7TF Apply More Permissions date of expiry:2019-06-15) Global [Country] Logout | Help Hello: Home My Space Service TT Case Documentation Forum Bull tin 10.Click "Apply more Permissions " to apply eader for more permissions. ZTE eReader brings you fresh reading experience Joument

Service Bulletins

3.Apply for More Permissions



3.Apply for More Permissions



When your application for more permissions was approved, you will receive an email from ZTE.

© ZTE All rights reserved



Tomorrow never waits ...